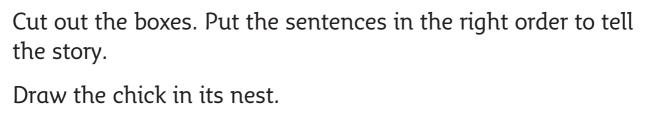

Name







Name _



light

2/2

sur

moon

Make a word wheel.

- 1. Cut out the strip and the wheel.
- 2. Ask your teacher to make a hole in the strip and wheel.
- 3. Attach the strip under the wheel with a paper fastener.

KOTCH,

4. Turn the wheel to make words.

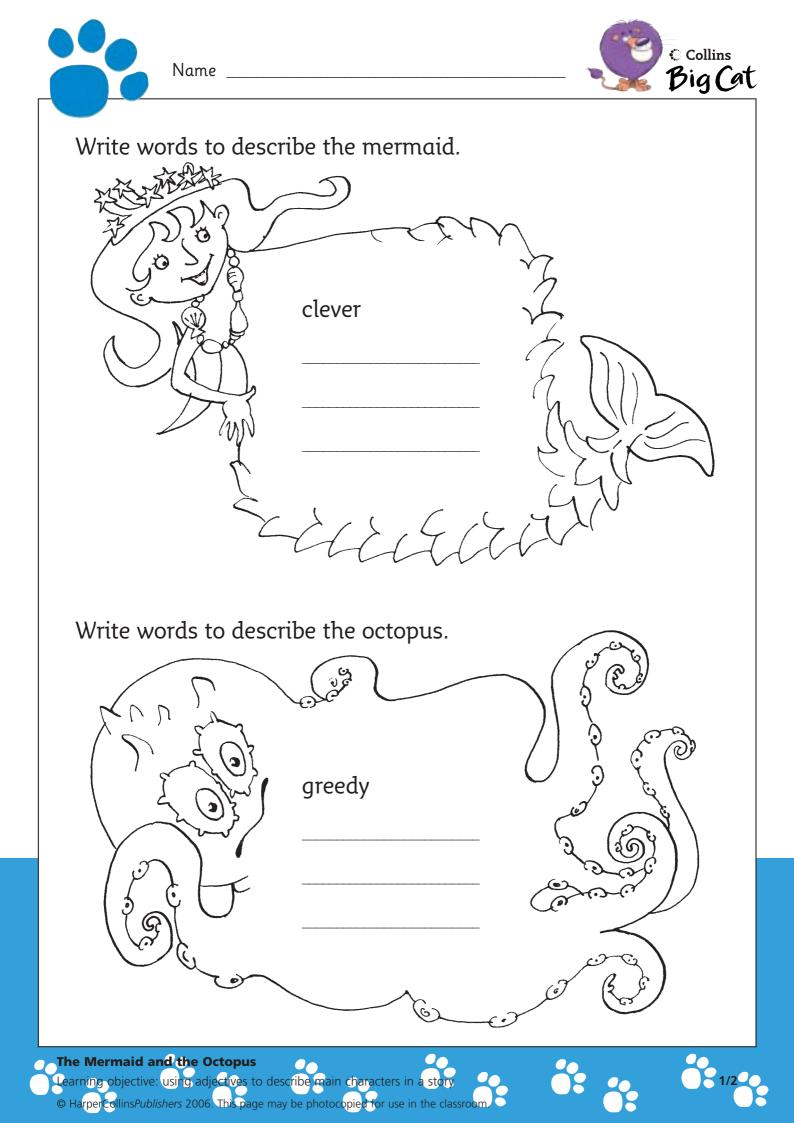
911



2/1

(duio)

Learning objective: learning new words from reading linked to a topic © HarperCollins*Publishers* 2006. This page may be photocopied for use in the classroom.



Name	Big Cat
How do you make a garden using an old boot?	
Cut out the sentences and put them in orde	er.
1 Find an old boot with holes in the bottom.	
Water the plant well.	And the second s
Then put some soil on the stones.	
Choose a plant to put into the soil.	
Put some little stones in the bottom.	
Harry's Garden Learning objective: sequencing written instructions © HarperCollinsPublishers 2006. This page may be photocopied for use in the classroom	2/2

	Name Collins
	Imagine you are one of Rex's customers. Write him a thank you letter.
	Dear Rex,
	Thank you for my fantastic new look. You have made me very
	happy. All my friends think
	Love from
Le	cary Hair earning objective: writing a letter from the point of view of a fictional character HarperCollinsPublishers 2006. This page may be photocopied for use in the classroom.



Name _



Find out about a sculpture.

Choose one from the book or look in the library or on the Internet.

Draw the sculpture here.



The sculpture's name:	
Where is it?	
Who made it?	
When was it made?	
What is it made of?	



