# Collins Dictionary Skills

For ages 3+

Barry and Anita Scholes

**Collins** 

Collins Dictionary Skills for Ages 3+

Revised 2014

First Published 2011 as Collins First Dictionary Skills

 $@ \; HarperCollins \textit{Publishers} \; Ltd \; 2001, 2014$ 

Published by:

HarperCollins*Publishers* Ltd 77–85 Fulham Palace Road Hammersmith London W6 8JB

Browse the complete Collins catalogue at: www.collins.co.uk

Barry and Anita Scholes assert the moral right to be identified as the authors of this work.

All rights reserved.

Author: Barry and Anita Scholes
Editor: Mitzi Bales, Elspeth Summers
Design: Grasshopper Design Company
Illustrations: Stephanie Strickland, Roy Mitchell, Bethan Matthews, Jeffrey Reid, Lisa Williams,
Me l Sharp, Rhiannon Powell, Tim Archbold, Stephanie Dix and Sue Woollatt

# Contents

Activity I	What is a dictionary?
Activity 2	The alphabet
Activity 3	Alphabetical order
Activity 4	Alphabet fun
Activity 5	Alphabetical order: the first letter (I
Activity 6	Alphabetical order: the first letter (2
Activity 7	Colour word search
Activity 8	A to Z
Activity 9	Similar
Activity 10	Different
Activity II	Anagrams
Activity 12	Rhyme time (I)
Activity 13	Rhyme time (2)
Activity 14	The right spelling (1)
Activity 15	The right spelling (2)
Activity 16	Building words
Activity 17	More than one
Activity 18	Verbs
Activity 19	Adjectives
Activity 20	Sounds similar (1)
Activity 21	Sounds similar (2)
Activity 22	Look, Say, Cover, Write, Check
Activity 23	Word fun
Activity 24	Animal word search
Activity 25	Weather
Activity 26	Word steps
Activity 27	Quiz time (1)
Activity 28	Quiz time (2)
Activity 29	Word ladder (I)
Activity 30	Word ladder (2)
Activity 31	Family word fun
Activity 32	Making a word bank
Activity 33	Collecting words

Answers 39

# Introduction

# **Collins Dictionary Skills**

Collins Dictionary Skills provide all-in-one support for developing dictionary skills. Each Skills book provides:

- photocopiable activity sheets, differentiated for a wide range of abilities
- clear teaching notes and answers

### Collins Dictionaries — for children aged 2 to 11+

Developed in consultation with teachers, children's lexicographers, educational advisors and literacy, numeracy and science specialists, these clear, colourful dictionaries have been written and designed to support today's Primary classroom requirements.

Collins Children's Dictionaries are carefully streamlined to provide a dictionary for each key level of literacy development. Because Collins' range of dictionaries progressively builds skills, children will be able to move confidently between levels and become independent dictionary users.

Children need to acquire the ability to use a dictionary successfully and independently. Collins Children's Dictionaries have been designed to provide all the support that children need by means of:

- clear, easy-to-use design
- child-oriented definitions and examples
- progressive building of key skills as children move from level to level.

### The Collins Children's Dictionary range:

- builds essential dictionary skills progressively, step by step, from beginner to advanced
- supports today's curriculum needs from the Early Years upwards
- incorporates special features to encourage independent learning, such as annotated introductions, theme pages, grammar help, word banks and word histories
- has been rigorously researched and trialled with teachers and pupils
- has been compiled by a team of experts.

### **About Collins Dictionary Skills for ages 3+**

### **Activity sheets**

The activity sheets help you to use the *Collins First School Dictionary* as an active literacy resource. They provide a wide range of activities to help Y1 and Y2 (P2 and P3) children develop basic dictionary skills. They give you, the teacher, a variety of strategies to support literacy objectives.

The activity sheets are also suitable as a focus for class teaching, for use with a small group, or for individual work in class or at home. The range of activities enables you to select appropriate activity sheets to meet the needs of individual children.

The activity sheets are grouped in six sections:

### Using a dictionary

Activity sheet 1 helps children to understand the functions of a dictionary.

### Alphabetical order

Activity sheets 2 to 7 support children in gaining alphabet skills, reinforce these skills and give practice in finding words in the dictionary.

### Dictionary organization

Activity sheets 8 to 10 cover the alphabetic listing of headwords and other information provided in the dictionary, such as synonyms and antonyms.

### Spelling

Activity sheets 11 to 20 show how a dictionary can be used to check spelling. They cover rhyming words, vowel phonemes, compound words and plurals. Activity sheet 20 encourages the use of the Look, Say, Cover, Write, Check strategy.

### Dictionary games and quizzes


Activity sheets 21 to 26 offer a variety of dictionary games and quizzes to consolidate the children's understanding of the various functions of a dictionary.

### Word banks

Activity sheets 27 and 28 encourage the children to collect and classify in groups words of special interest. Activity sheet 28 may be used at any time that word banks are explored.

# What is a dictionary?





A dictionary is a book that lists words in alphabetical order. It tells you how to spell them and what they mean.

# Alphabetical order

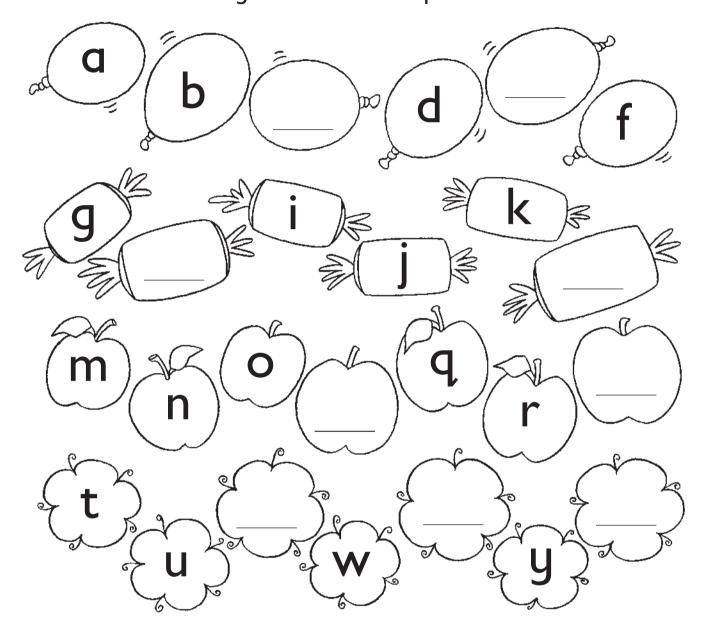
Ι.	What	letter	does	the v	word	ant	beain	with?	

- 2. What is the last letter in the word **fish**?
- 3. What is last letter in the word **neat**?
- 4. What letter does the word dream begin with?
- 5. What is last letter in the word **buzz**?

# The alphabet




I. Fill in the missing letters of the alphabet.



2. Write the alphabet here.

# Alphabetical order



2. Write the letter which comes after each letter below:

3. Write the letter which comes **before** each letter below:

4. Write the letter which comes **between** the two letters below:

# Alphabet fun



I. Put these groups of letters into alphabetical order.

c b e d

ihgj pnąmo wzxvy

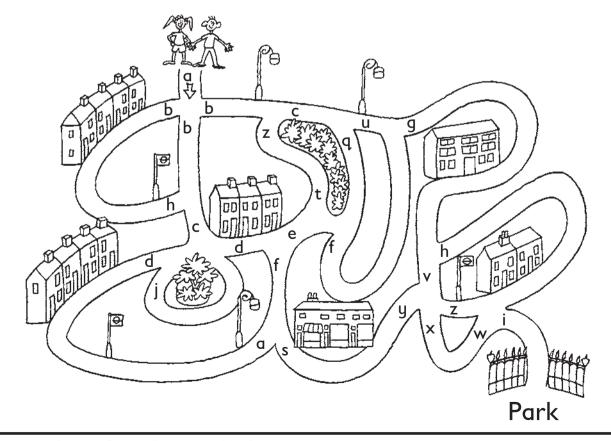
2. Do the same with these.

fcbg

tsvq

khmi vtpw

3. Which way do Li and Sam go to get to the park? Follow the letters in alphabetical order to find out.



# Alphabetical order: the first letter (1)



I. Put a ring round the first letter of each of these words.



camel



bear



alligator

Now put the words in alphabetical order. The first one has been done for you.

alligator
-----------

2. Do the same for these words, on each line.



lemon



orange



apple



peach



scarf



jeans




hat

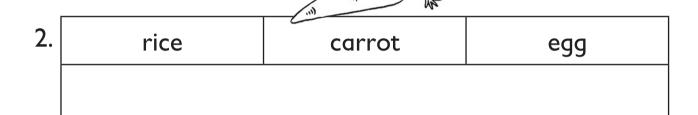


tie

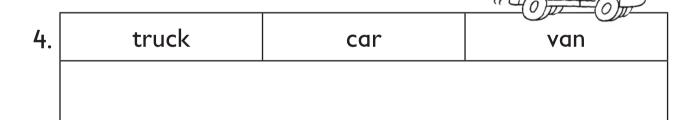
# Alphabetical order: the first letter (2)

Write each row of words in alphabetical order.





3.	doctor	teacher	nurse

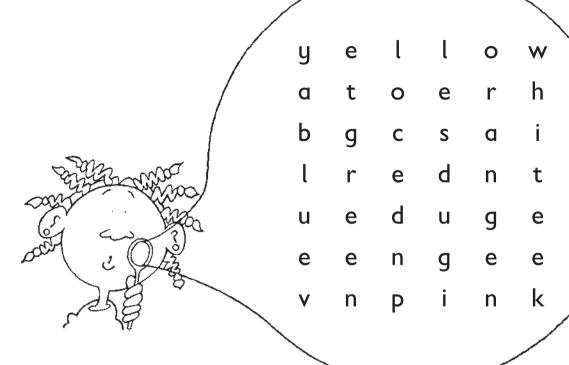


5.	hospital	school	factory

# Colour word search



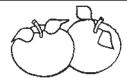
I. There are seven colour words hidden in this soap bubble. Can you find them?



2. Write the colours you found.

\_\_\_\_\_

3. Now put the colours you found into alphabetical order.



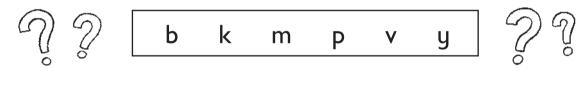
A to Z





The words in a dictionary are sorted into alphabetical order. Words starting with **a** come first, then those starting with **b**, then **c** and so on.

- I. Can you think of a word that begins with the letter **a**?
- 2. Can you think of a word that begins with the letter **z**?
- 3. Can you think of a word that begins with each of the letters below?



4. Can you think of a word that begins with each of the letters below?



# Similar



A synonym is a word that means the same or almost the same as another word.

I. Find a suitable synonym for each phrase. The first one has been done for you.

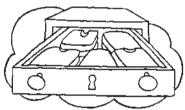
a correct reply



a tiny insect

a correct <u>an</u>swer

a \_\_\_\_\_ insect



a tidy drawer



an unhappy girl

a \_\_\_\_\_ drawer

a \_\_\_\_\_ girl

2. Write a word which means the same or almost the same as each of these words.

afraid \_\_\_\_\_

fast

yell \_\_\_\_\_ cook

# **Different**



An **antonym** is a word that means the opposite of another word.

I. Write an antonym, or opposite, of the words below.

soft \_\_\_\_\_

dark \_\_\_\_\_

narrow \_\_\_\_\_ quiet

quiet \_\_\_\_\_

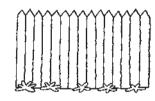
few \_\_\_\_\_ outside

outside \_\_\_\_\_

2. Write the antonyms that describe the pictures below. The first one has been done for you.







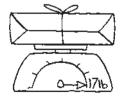


dirty

<u>clean</u>









# **Anagrams**




Rearrange the letters to spell the word for each picture. Check the spelling in your dictionary. Write the page number.



pea



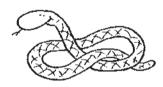
flow



act




flea




sneak



sent



reap



cheap



cafe


# Rhyme time (1)



Words which **rhyme** often have the same letters at the end.

Write a rhyming word for each word below. Use the picture clues to help you.

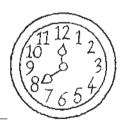
pen




sing



rock



pain



fair



sold



# Rhyme time (2)




Write a rhyming word for each word below. Use the picture clues to help you.

lump



dish



bag



damp



stare



toy

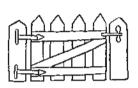


# The right spelling (1)



# Long a


I. Put **ai**, **ay** or **a**—**e** in the spaces below. Check the spellings in your dictionary if you can.



g\_\_t\_



pl



tr\_\_\_n

# Long e

2. Put **ee** or **ea** in the spaces below. Check the spellings in your dictionary if you can.



l\_\_\_\_f




tr\_\_\_\_

# Long o

3. Put **oa**, **ow** or **o**—**e** in the spaces below. Check the spellings in your dictionary if you can.



b t



b\_\_\_\_



# The right spelling (2)



# Long i

I. Put ie, i-e, igh or y in the spaces below. Check the spellings in your dictionary if you can.



cr





It goes h\_\_\_\_ in the sk\_\_.





# Long u

2. Put oo, u-e, ew or ue in the spaces below. Check the spellings in your dictionary if you can.



m\_\_\_n



c\_\_\_b\_\_

Use gl\_\_\_to stick thing together.

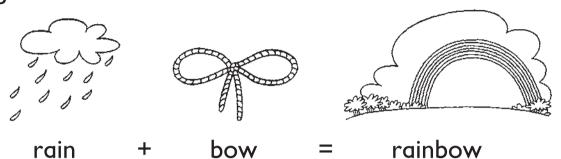




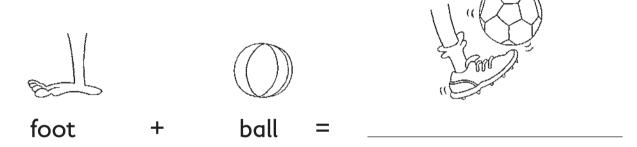
# **Building words**



Sometimes two short words can be put together to make a longer word.



I. Make a long word from these words.



2. Match up these short words to make longer words.

class board black storm door room quake motor play brush tooth paper earth fly thunder bike ground news bell butter


Skills focus: spelling



### More than one




Singular means <u>one</u> person or thing. Plural means <u>more than one</u>.







One **giraffe** 



Two giraffes

When you look up the word for something, your dictionary gives you the singular and plural of it.

Write the plurals of the words below.

word	plural
father	
hut	
lizard	
knee	
oven	
pencil	
room	
shoe	
hole	
storm	


### **Verbs**



Verbs are words that say what is happening or being done.

Verbs have different forms.

I jump. She jumps. He is jumping. We jumped.



Write the different forms for the verbs below. The first one has been done for you.

I. smile	<u>smiles</u>	<u>smiling</u>	smiled
2. bury			
3. walk			
4. carry			
5. laugh			
6. cry			
7. hurry			
8. dive			

9. slip

10. bark



# **Adjectives**



Adjectives are words that tell you more about a person or thing.

A happy baby an ancient castle

Find eight adjectives in the word search below.

h	е	<b>&gt;</b>	f	l	а	Z	y
m	×	0	В	d	l	Ь	С
0	С	r	S	С	а	k	l
Z	i	j	0	d	r	i	е
е	t	l	f	n	g	٧	а
t	е	g	t	y	е	u	n
а	Ь	Р	g	i	W	е	t
f	r	i	е	n	Ь	l	y

# Sounds similar (1)

In some words the same sound is spelled differently.

The clown blew the trumpet loudly.



Write the correct spelling for these words.

# I. ow and ou



cl d



cr\_\_\_d



sh\_\_\_t

# 2. oi and oy



b\_\_\_\_l



b\_\_\_\_



c\_\_\_n

# 3. **oo** and **u**



b\_\_\_k



p\_\_\_sh

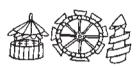
# Sounds similar (1)

All these words have the same sound but are spelled differently.

A p<u>air</u> of b<u>ear</u>s gave Tom a sc<u>are</u> over th<u>ere</u>.



Complete these words with the correct spelling: air, ear, are or ere.



f



sh\_\_\_\_\_

2. Did you t\_\_\_\_\_this dress?



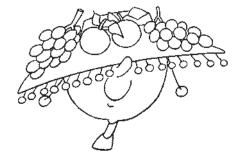
3. It is rude to st\_\_\_\_\_.





5. Take c\_\_\_\_\_s are steep


6. Wh\_\_\_\_ will you w\_\_\_\_\_ that hat?



# Look, Say, Cover, Write, Check



Use the Look, Say, Cover, Write, Check method to learn how to spell difficult words.



Look Say Cover Write Check at the word the word the word the word word out loud

If you spell the word wrong, use Look, Say, Cover, Write, Check to try again.

Look, Say, Cover	Write	Check	Try again	Check
difficult	dificult	_ ×	difficult	

# Word fun

<sup>3</sup>r

 $^{\overline{5}}$ n

<sup>q</sup>S

<sup>8</sup>m


 $^{7}$ m



Read the clues and complete this crossword.

<sup>1</sup> b 2

- I. something that grows out of a tree trunk
- 2. the middle part of your arm which bends
- 3. something used for measuring or for drawing straight lines
- 4. two times
- 5. the time when it is dark and most people sleep
- 6. the day of the week between Thursday and Saturday
- 7. something that has been done wrong
- 8. a women who has a child
- 9. a person who is this can lift heavy things



What animal's name can you find? \_

# Alphabet code

Write the words in alphabetical order to read the message.

tomorrow	for	Zoe	drinks	picnic	our	Bring
			A .			

# Animal word search



The names of six animals are hidden in this word search. Find them and write their names. Use the picture clues to help you.





h o r s e e r t
l h a w s l e r
s n a k e e n g
n m y r j p w i





w p i n c k s r
i l i o n a y a
l n l g u l v f
f z x d a t d f
x e y b e a r e
z e b r a m s e







# Weather



I. What is the weather in these pictures?



r \_\_\_\_




W



s \_\_\_\_\_



S \_\_\_\_\_

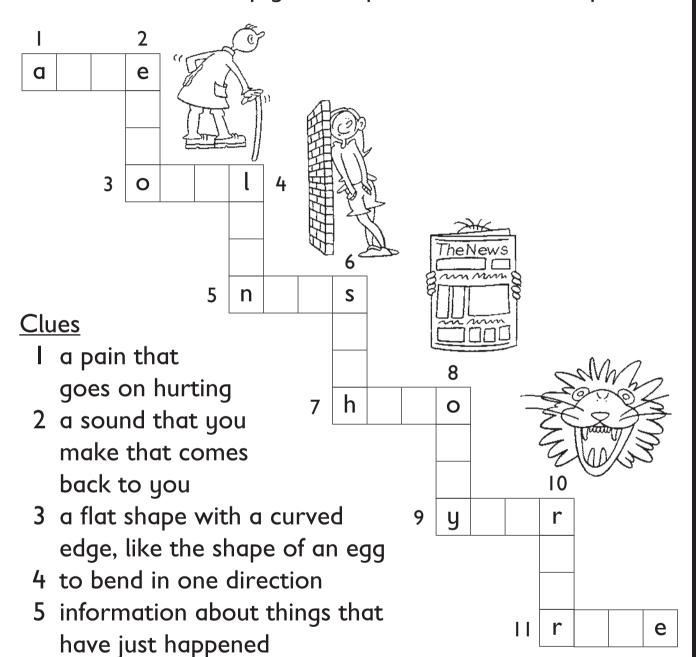


r \_\_\_\_\_

# Word steps



Read the clues to help you complete these word steps.



- 6 to breathe out slowly and make a sad sound
- 7 a man or boy who has done something brave or good
- 8 to do what someone says
- 9 belonging to you
- 10 a deep, loud noise like a lion makes
- II not seen very often

# Quiz time (1)



Write the correct words.

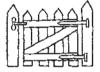
I. a large group of soldiers **a** \_\_\_\_\_



- 2. a vehicle that travels across water **b** \_\_\_\_\_
- 3. a baby bird **c** \_\_\_\_\_
- 4. a large metal or plastic container for rubbish **d**



- 5. a green jewel **e** \_\_\_\_\_\_
- 6. the second month of the year **F** \_\_\_\_\_
- 7. a kind of door in a fence or wall **g**\_\_\_\_\_



- 8. a sweet, sticky food made by bees **h** \_\_\_\_\_
- 9. a strong, hard, grey metal i \_\_\_\_\_





- II. a toy that you fly in the air **k** \_\_\_\_\_
- 12. a large wild animal **l**\_\_\_\_\_\_



13. the part of your face that you use for speaking and eating **m** \_\_\_\_\_

# Quiz time (2)

Write the correct words.



- 2. a white vegetable with a strong taste o \_\_\_\_\_
- 3. a small, round stone **p** \_\_\_\_\_
- 4. a women who rules a country q\_\_\_\_\_
- 5. things that you throw away r \_\_\_\_\_
- 6. somewhere that you sit **s** \_\_\_\_\_



- 8. the brother of your mother or father **u** \_\_\_\_\_
- 9. someone who looks after sick animals v \_\_\_\_\_
- 10. a hole in the wall that lets light in **w** \_\_\_\_\_
- II. a photograph of the inside of your body **x** \_\_\_\_\_
- 12. the yellow part in the middle of an egg **y** \_\_\_\_\_
- 13. a line that bends suddenly up and down z \_\_\_\_\_

# Word ladder (1)



Change one letter in each word below to make a new word. Use the clues to help you.

land

- I. the body part with fingers \_\_\_\_\_\_
- 2. difficult to do or break \_\_\_\_\_
- 3. a group of animals \_\_\_\_\_
- 4. a man or boy who does something brave
- 5. the number 0 \_\_\_\_\_



# Word ladder (2)



Change one letter in each word below to make a new word. Use the clues to help you.



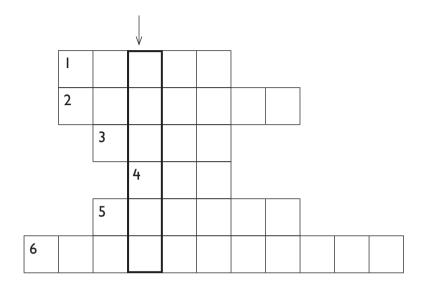
park

I. a bit of something	
2. the time before now	
3. moving very quickly	
4. after everyone else	
5. a number of things written on after another	

# Family word fun



Read the clues and complete crossword.



- I. your mother's brother
- 2. a boy with the same presents as you
- 3. your father's sister
- 4. a person's male child
- 5. a girl with the same parents as you
- 6. your mother's mother

Now read down the grid from the arrow to find another family member:

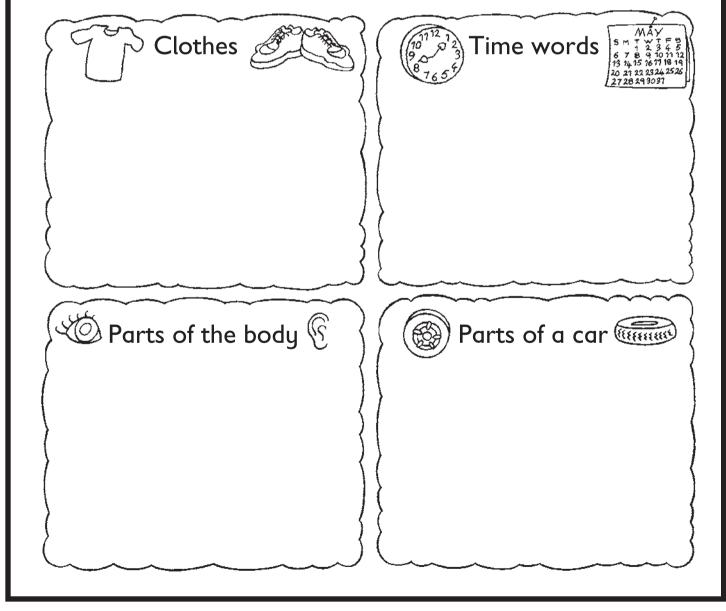
# Making a word bank



A **word bank** is a collection of interesting words on a particular topic.

Put the words below into their correct word bank. Add more words of your own.

March wrist trousers windscreen knee
wheel tie Sunday year afternoon headlight
blouse elbow trainers engine morning



# Activity

Name



# Collecting words



Use this page to make your own collection of words. Here are some ideas for a word collection:

- · words connected with a topic you are interested in
- words you want to learn to spell
- words you have learned to spell
- your favourite words



Make sure you know the meaning of the words you collect. Use the Look, Say, Cover, Write, Check way to learn how to spell them.

<u>Word</u>	<u>Definition</u>	

# Answers

### Activity I

**2.** h 4. d 1. a 3. t **5**. Z

### Activity 2

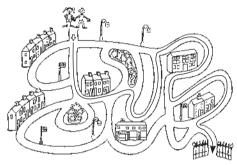
1. c, e, h, l, p, s, v, x, z

### Activity 3

- 1. efgh lmno qrst uvwx bcde hijk mnop
- **2.** l, x, u, i, q, f, d, j, s, v
- **3.** b, l, i, x, f, u, e, w, n, s
- 4. c, o, g, w, l, y, t, q, i, u

### Activity 4

- 1. bcde ghij mnopq vwxyz
- 2. bcfg qstv hikm ptvw



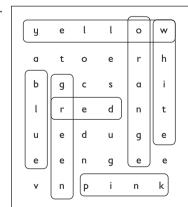
### **Activity 5**

- 1. alligator, bear, camel,
- 2. apple, lemon, orange, peach; hat, jeans, scarf, tie

### Activity 6

- 1. drum, guitar, piano
- 2. carrot, egg, rice
- 3. doctor, nurse, teacher
- 4. car, truck, van
- 5. factory, hospital, school

### Activity 7



2. (in alphabetical order): blue, green, orange, pink, red, white, yellow

### Activity 8

Check the children's answers are correct.

### Activity 9

Check the children's answers make sense.

### Activity 10

- 1. hard, light, wide, loud, many, inside
- 2. tall, short, big, small, back, front

### Activity I I

ape, wolf, cat, leaf, snake, nest, pear, peach, face Check the children have written the correct page numbers.

hen; ring; clock; train; cold; chair

### Activiy 13

jump, fish, flag, lamp, square, boy

### Activity 14

- 1. long a: gate, play, train
- 2. long e: leaf, tree,
- 3. long o: boat, bow

### Activity 15

- 1. long i: cry, bite, lie; It goes high in the sky.
- 2. long **u**: moon, cube; Use **glue** to stick things together.

### Activity 16

- 1. football
- 2. classroom, blackboard, doorbell, motorbike, playground, earthquake, toothbrush, thunderstorm, newspaper, butterfly

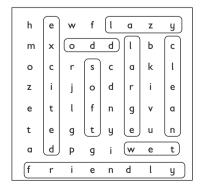
### Activity 17

fathers, huts, lizards, knees, ovens, pencils, rooms, shoes, holes, storms

### Activity 18

- 1. smiles, smiling, smiled
- 3. walks, walking, walked
- 5. laughs, laughing, laughed
- 2. buries, burying, buried 4. carries, carrying, carried 6. cries, crying, cried
- 7. hurries, hurrying, hurried
- 8. dives, diving, dived
- 9. slips, slipping, slipped
- 10. barks, barking, barked

### Activity 19



### **Activity 20**

- 1. ow and ou: cloud, crowd, shout
- 2. oi and oy: boil, boy, coin
- 3. oo and u: book, push/pushchair

### Activity 21

- 1. fair, pear, share
- 2. Did you tear this dress?
- 3. It is rude to stare.
- 4. Her hair was very long.
- 5. Take care. The stairs are steep.
- 6. Where will you wear that hat?

### **Activity 22**


Check the children's answers are correct.

### **Activity 23**

		l b	r	а	n	С	h	
			² e	l	Ь	0	w	
		³r	u	l	е	r		
		<sup>4</sup> t	w	i	U	e		
		⁵n	i	g	h	t		
°f	r	i	d	а	y			
	<sup>7</sup> m	i	s	t	а	k	ω	
			*m	0	t	h	e	r
		° S	t	r	0	n	g	

The animal's name contained in the puzzle is **alligator**. Coded message: Bring drinks for our picnic tomorrow Zoe

### **Activity 24**



### **Activity 25**

1. Rain, 2. Sun, 3. Snow, 4. Wind, 5. Rainbow

### **Activity 26**

ache, echo, oval, lean, news, sigh, hero, obey, your, roar, rare

### Activity 27

1. army	2. boat	3. chick	4. dustbin
5. emerald	6. February	7. gate	8. honey
9. iron	<b>10.</b> jug	<b>11.</b> kite	<b>12.</b> lion

### 13. mouth

### Activity 28

1.	night	2. onion	3. pebble	4.	queen
5.	rubbish	6. Seat	7. toad	8.	uncle
9.	vet	10. winner	11. x-ray	12.	yolk
10	-:				

### 13. zigzag

### Activity 29

land, hand, hard, herd, hero, zero

### **Activity 30**

park, part, past, fast, last, list

### Activity 31

	u	n	С	l	е					
	b	r	0	t	h	е	r			
		а	u	n	t					
			s	0	n					
		s	i	s	t	е	r			
g	r	а	n	d	m	0	t	h	е	r

The other family member is **cousin** 

### Activity 32

Clothes: trousers, tie, blouse, trainers

Time words: March, Sunday, year, afternoon, morning Parts of the body: wrist, knee, elbow

Parts of a car: windscreen, wheel, headlight, engine